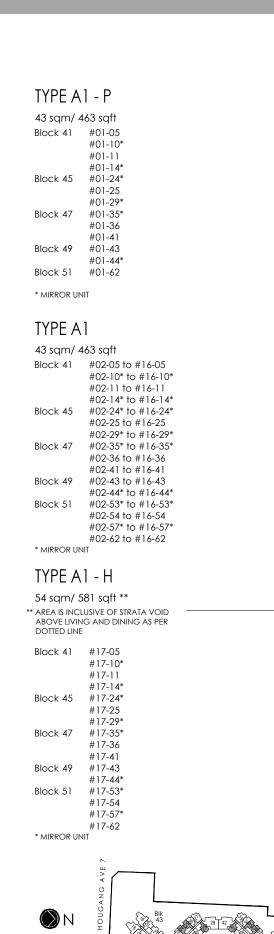
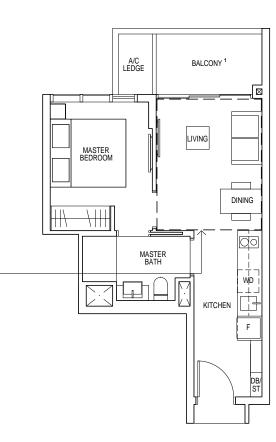
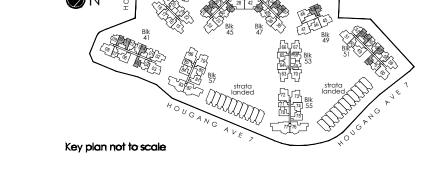
### 1 - BEDROOM

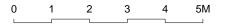


	A/C LEDGE	PES <sup>1</sup>	
MASTER			



# RIVERFRONT RESIDENCES





<sup>1</sup> PES/ Balcony shall not be enclosed. Only URA approved balcony screens are to be used. For an illustration of the approved balcony screen please refer to Appendix A in this brochure.
<sup>2</sup> RC ledge/ RC slab is non-strata area.

## 1 - BEDROOM



### RIVERFRONT RESIDENCES

#### TYPE A3 - P

48 sqm/ 517 sqft Block 41 #01-04 Block 45 #01-30\* Block 47 #01-40 Block 51 #01-61

\* MIRROR UNIT

### TYPE A2

 48 sqm/ 517 sqft

 Block 41
 #02-04

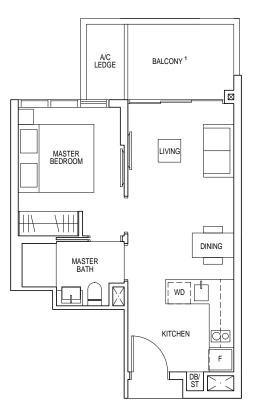
 Block 45
 #02-30\*

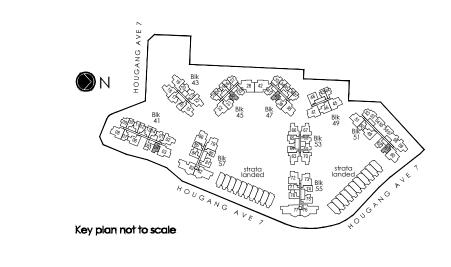
 Block 47
 #02-40

 Block 51
 #02-61

\* MIRROR UNIT

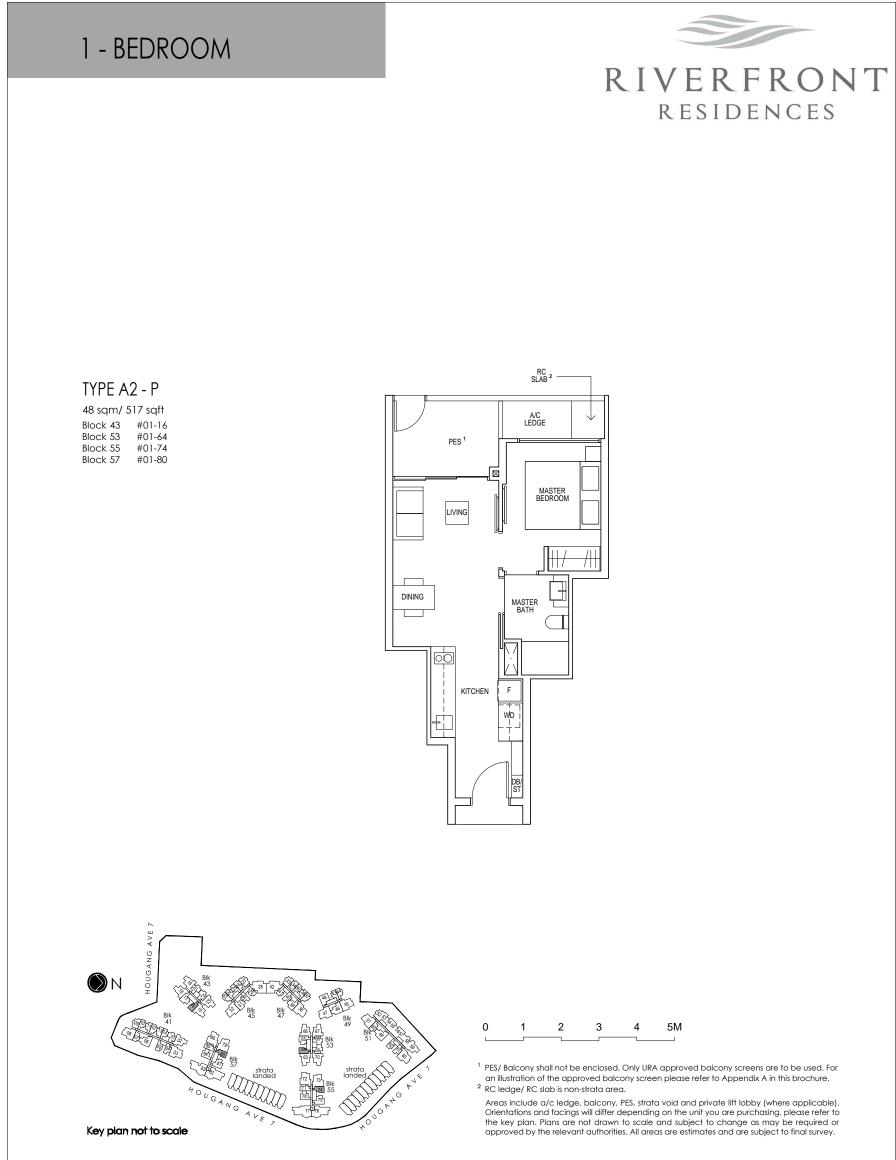








<sup>1</sup> PES/ Balcony shall not be enclosed. Only URA approved balcony screens are to be used. For an illustration of the approved balcony screen please refer to Appendix A in this brochure.
<sup>2</sup> RC ledge/ RC slab is non-strata area.



# 1 - BEDROOM + STUDY



## RIVERFRONT RESIDENCES

#### TYPE AS1 - P

48 sqm/	517 sqft
Block 41	#01-07*
	#01-12
	#01-13*
Block 45	#01-23*
	#01-26
Block 47	#01-34*
	#01-37
Block 51	#01-50*
Block 55	#01-71
Block 57	#01-85

\* MIRROR UNIT

#### TYPE AS1

48 sqm/ 517 sqft			
Block 41	#02-07* to #16-07*		
	#02-12 to #16-12		
	#02-13* to #16-13*		
Block 45	#02-23* to #16-23*		
	#02-26 to #16-26		
Block 47	#02-34* to #16-34*		
	#02-37 to #16-37		
Block 51	#02-50* to #16-50*		
	#02-55 to #16-55		
	#02-56* to #16-56*		
Block 55	#02-71 to #16-71		
Block 57	#02-85 to #16-85		

\* MIRROR UNIT

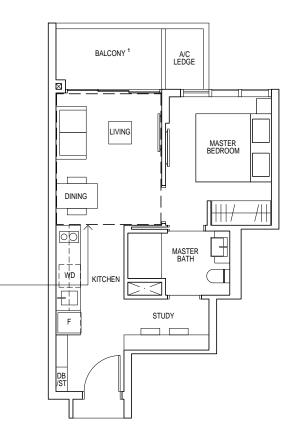
### TYPE AS1 - H

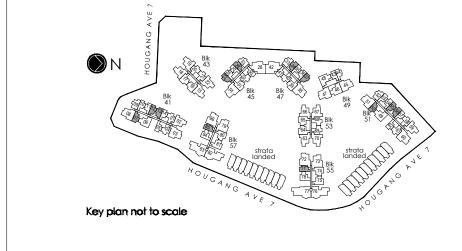
59 sqm/ 635 sqft \*\* \*\* AREA IS INCLUSIVE OF STRATA VOID ABOVE LIVING AND DINING AS PER DOTTED LINE Block 41 #17-07\* #17-12 #17-13\* Block 45 #17-23\* #17-26 Block 47 #17-34\* #17-37 Block 51 #17-50\*

#17-55 #17-56\* #17-71 Block 55 #17-85 Block 57

\* MIRROR UNIT







L



<sup>1</sup> PES/ Balcony shall not be enclosed. Only URA approved balcony screens are to be used. For an illustration of the approved balcony screen please refer to Appendix A in this brochure. <sup>2</sup> RC ledge/ RC slab is non-strata area.

# 2 - BEDROOM



### RIVERFRONT RESIDENCES

#### TYPE B1 - P

56 sqm/ 603 sqft Block 41 #01-09 Block 45 #01-27\* Block 47 #01-33 \* MIRROR UNIT



### TYPE B1

56 sqm/ 603 sqft Block 41 #02-09 to #16-09 Block 45 #02-27\* to #16-27\* Block 47 #02-33 to #16-33 Block 51 #02-52 to #16-52

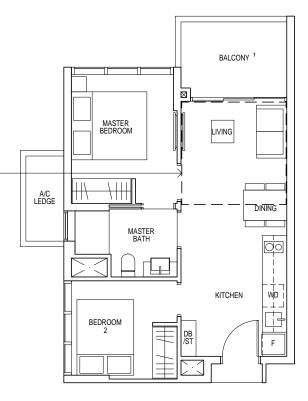
\* MIRROR UNIT

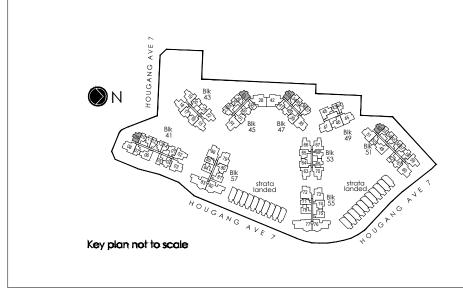
#### TYPE B1 - H

64 sqm/ 689 sqft \*\* \*\* AREA IS INCLUSIVE OF STRATA VOID ABOVE LIVING AND DINING AS PER DOTTED LINE

Block 41	#17-09
Block 45	#17-27*
Block 47	#17-33
Block 51	#17-52

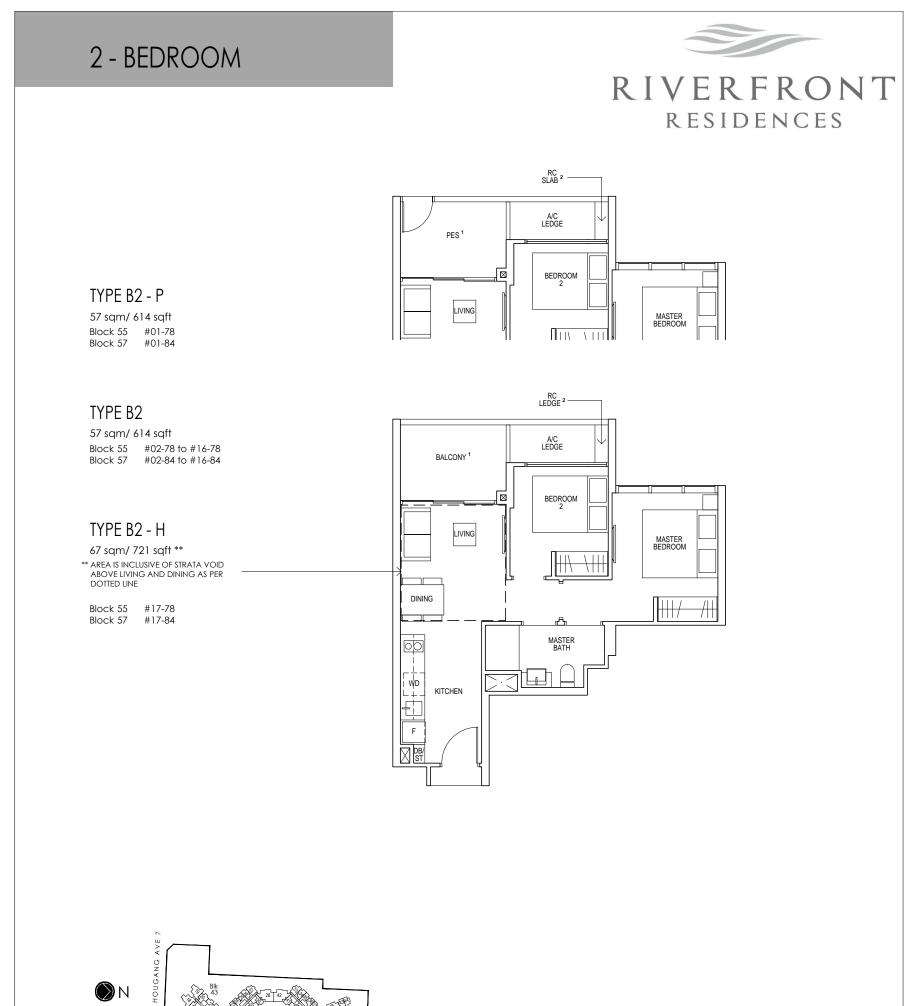
\* MIRROR UNIT

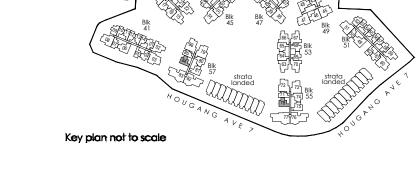






<sup>1</sup> PES/ Balcony shall not be enclosed. Only URA approved balcony screens are to be used. For an illustration of the approved balcony screen please refer to Appendix A in this brochure.
<sup>2</sup> RC ledge/ RC slab is non-strata area.



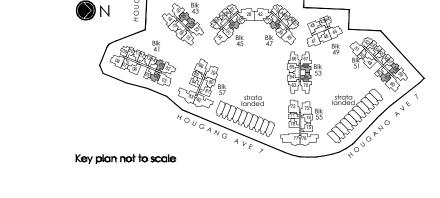






AVE 7

HOUGANG Blk 43





<sup>1</sup> PES/ Balcony shall not be enclosed. Only URA approved balcony screens are to be used. For an illustration of the approved balcony screen please refer to Appendix A in this brochure. <sup>2</sup> RC ledge/ RC slab is non-strata area.

### 2 - BEDROOM PREMIUM



67 sqm/ 721 sqff Block 43 #01-17\* Block 45 #01-31\* Block 47 #01-39 Block 53 #01-65\* Block 55 #01-75\* Block 57 #01-81\*

TYPE BP1 - P

### TYPE BP1

67 sqm/ 7	67 sqm/ 721 sqft		
Block 43	#02-16 to #16-16		
	#02-17* to #16-17*		
Block 45	#02-31* to #16-31*		
Block 47	#02-39 to #16-39		
Block 53	#02-64 to #16-64		
	#02-65* to #16-65*		
Block 55	#02-74 to #16-74		
	#02-75* to #16-75*		
Block 57	#02-80 to #16-80		
	#02-81* to #16-81*		

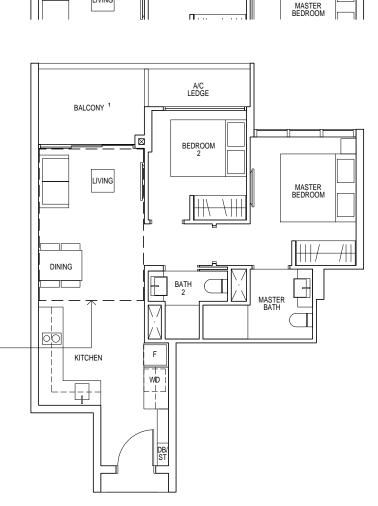
\* MIRROR UNIT

#### TYPE BP1 - H

80 sqm/ 861 sqft \*\* \*\* AREA IS INCLUSIVE OF STRATA VOID ABOVE LIVING AND DINING AS PER DOTTED LINE

Block 43	#17-16
	#17-17*
Block 45	#17-31*
Block 47	#17-39
Block 53	#17-64
	#17-65*
Block 55	#17-74
	#17-75*
Block 57	#17-80
	#17-81*

\* MIRROR UNIT

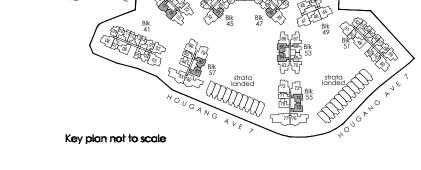


PES<sup>1</sup>

LIVING

BEDROOM





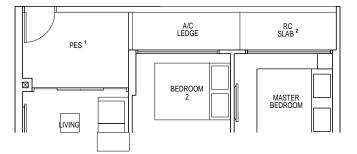


<sup>1</sup> PES/ Balcony shall not be enclosed. Only URA approved balcony screens are to be used. For an illustration of the approved balcony screen please refer to Appendix A in this brochure.
<sup>2</sup> RC ledge/ RC slab is non-strata area.

## 2 - BEDROOM PREMIUM





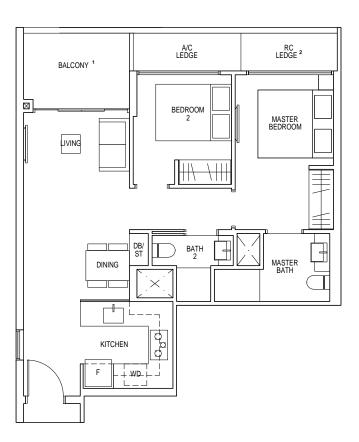


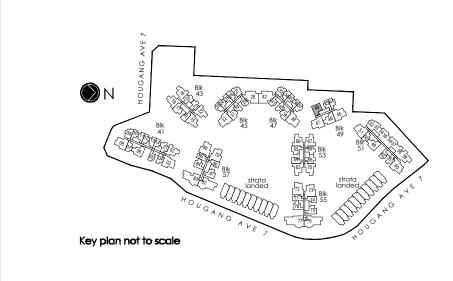
TYPE BP2 - P 70 sqm/ 753 sqft

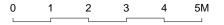
Block 49 #01-48

#### TYPE BP2

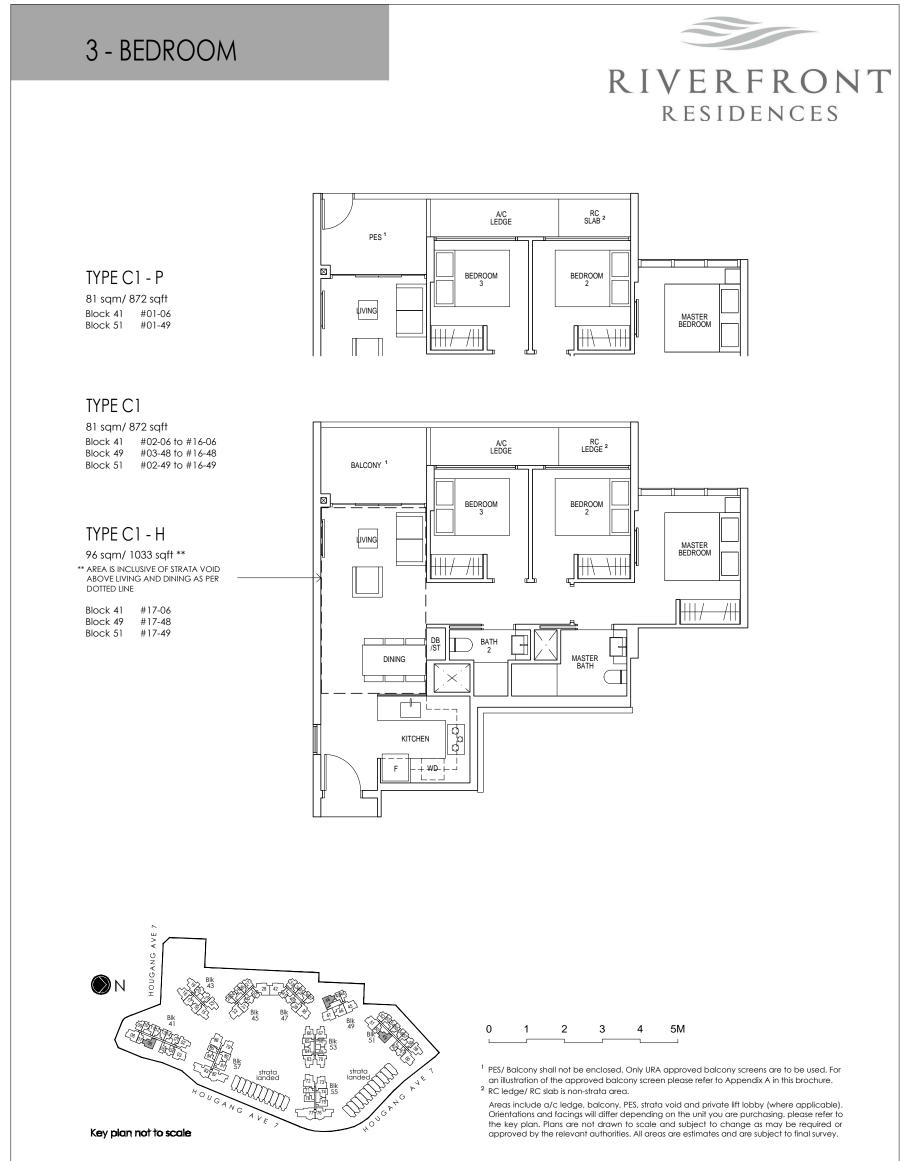
70 sqm/ 753 sqft Block 49 #02-48

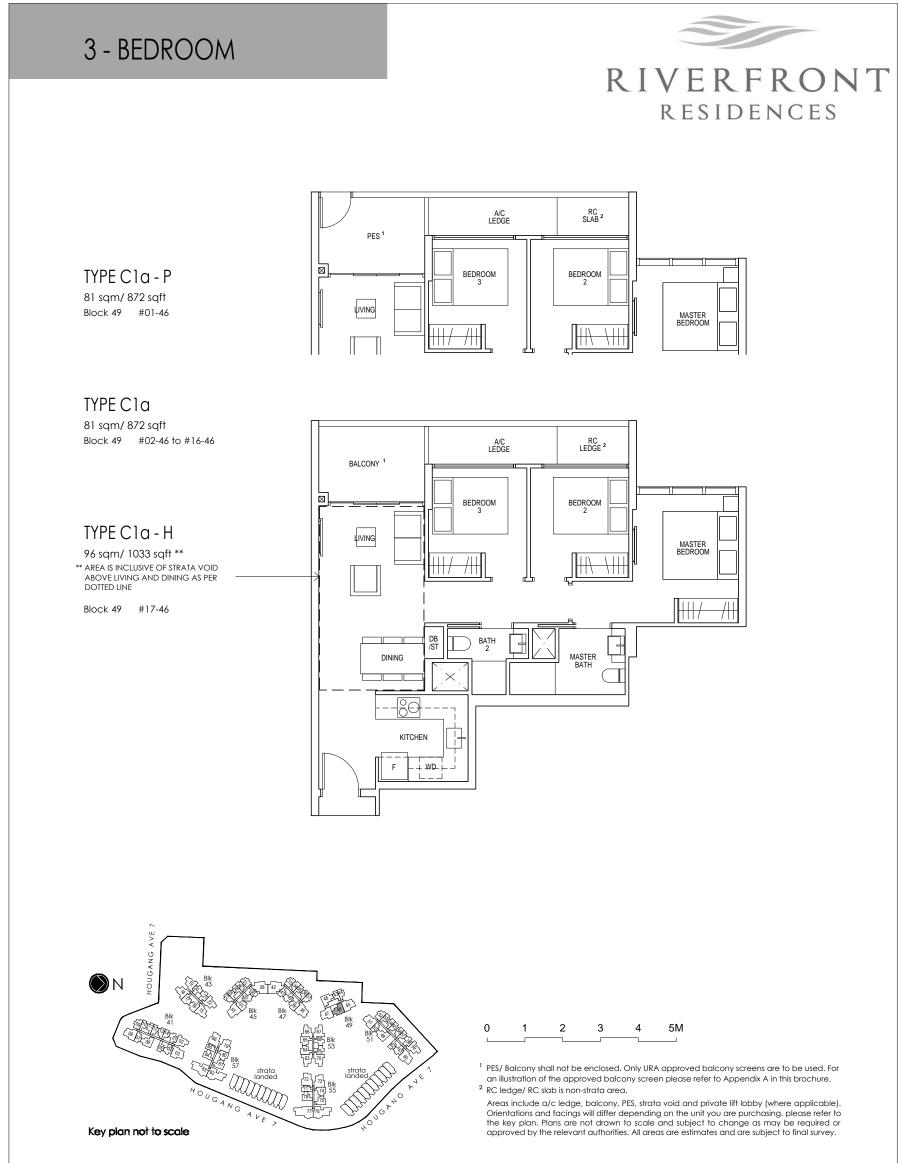




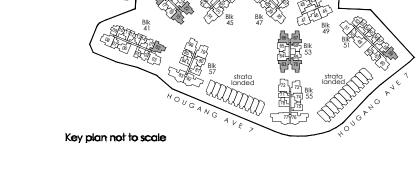


 PES/ Balcony shall not be enclosed. Only URA approved balcony screens are to be used. For an illustration of the approved balcony screen please refer to Appendix A in this brochure.
 RC ledge/ RC slab is non-strata area.




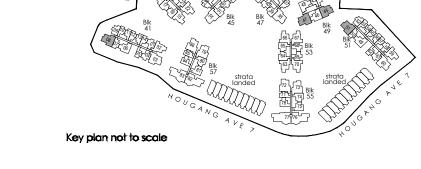














# 3 - BEDROOM PREMIUM

TYPE CP2 - P 103 sqm/ 1109 sqft

#01-03\*

#01-32

#01-38\*

#01-60\*

#01-72

#01-73\* #01-79\*

#01-86

Block 41 #02-03\* to #16-03\*

#02-32 to #16-32

#02-38\* to #16-38\*

#02-60\* to #16-60\* #02-72 to #16-72

#02-73\* to #16-73\*

#02-79\* to #16-79\*

#02-86 to #16-86

Block 41

Block 45

Block 47

Block 51

Block 55

Block 57

\* MIRROR UNIT

TYPE CP2 103 sqm/ 1109 sqft

Block 45

Block 47

Block 51

Block 55

Block 57

\* MIRROR UNIT

DOTTED LINE

Block 41

Block 45

Block 47

Block 51

Block 55

Block 57

**TYPE CP2 - H** 120 sqm/ 1292 sqft \*\*

\*\* AREA IS INCLUSIVE OF STRATA VOID ABOVE LIVING AND DINING AS PER

#17-03\*

#17-32

#17-38\*

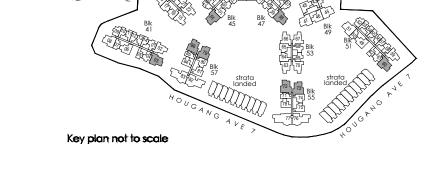
#17-60\* #17-72 #17-73\*

#17-79\*

#17-86



\* MIRROR UNIT





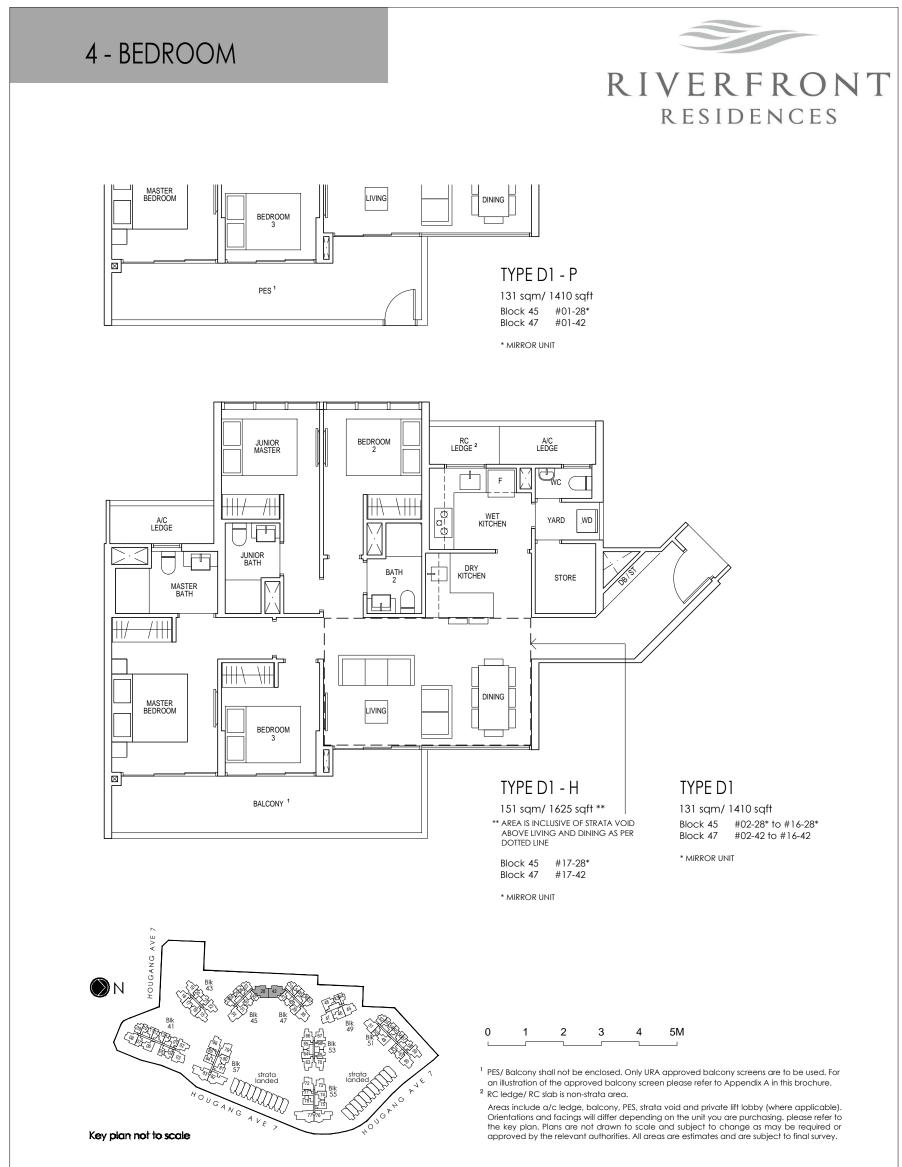
ŴĎ

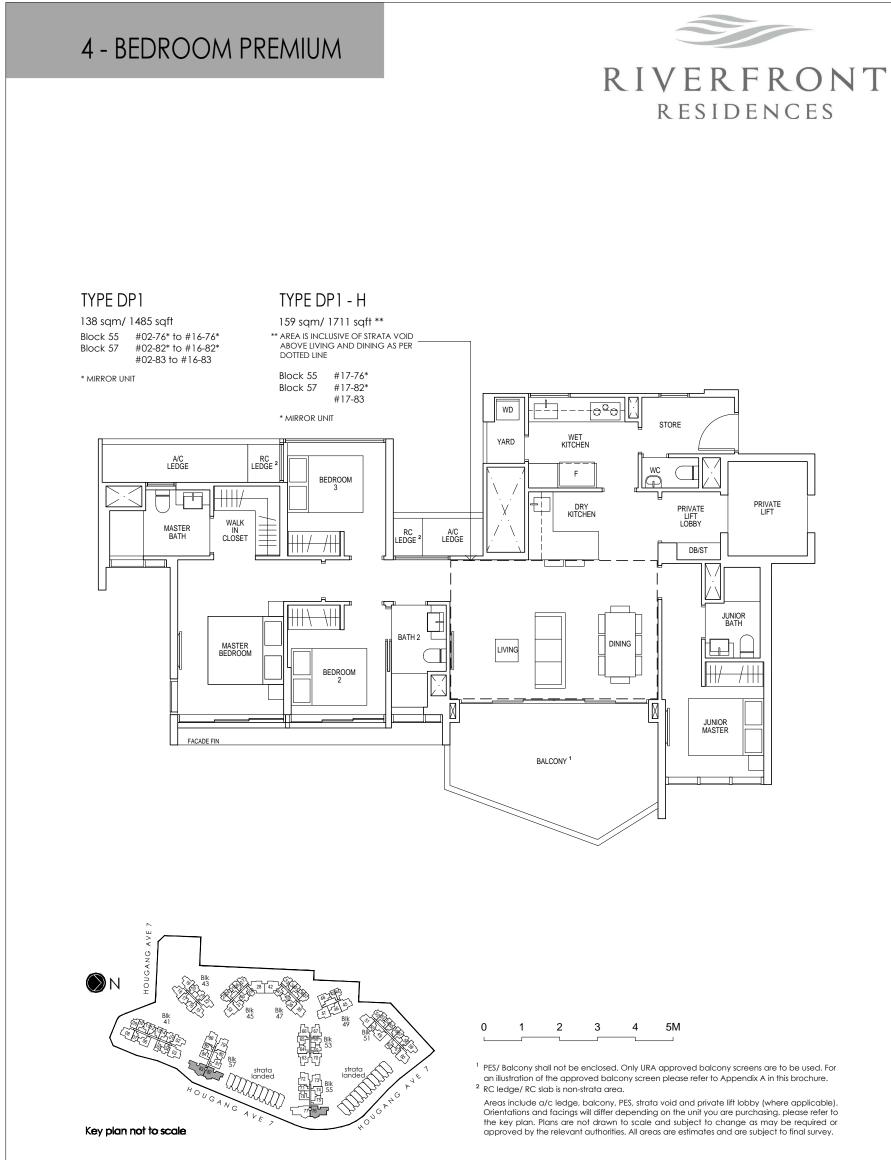
╘╓

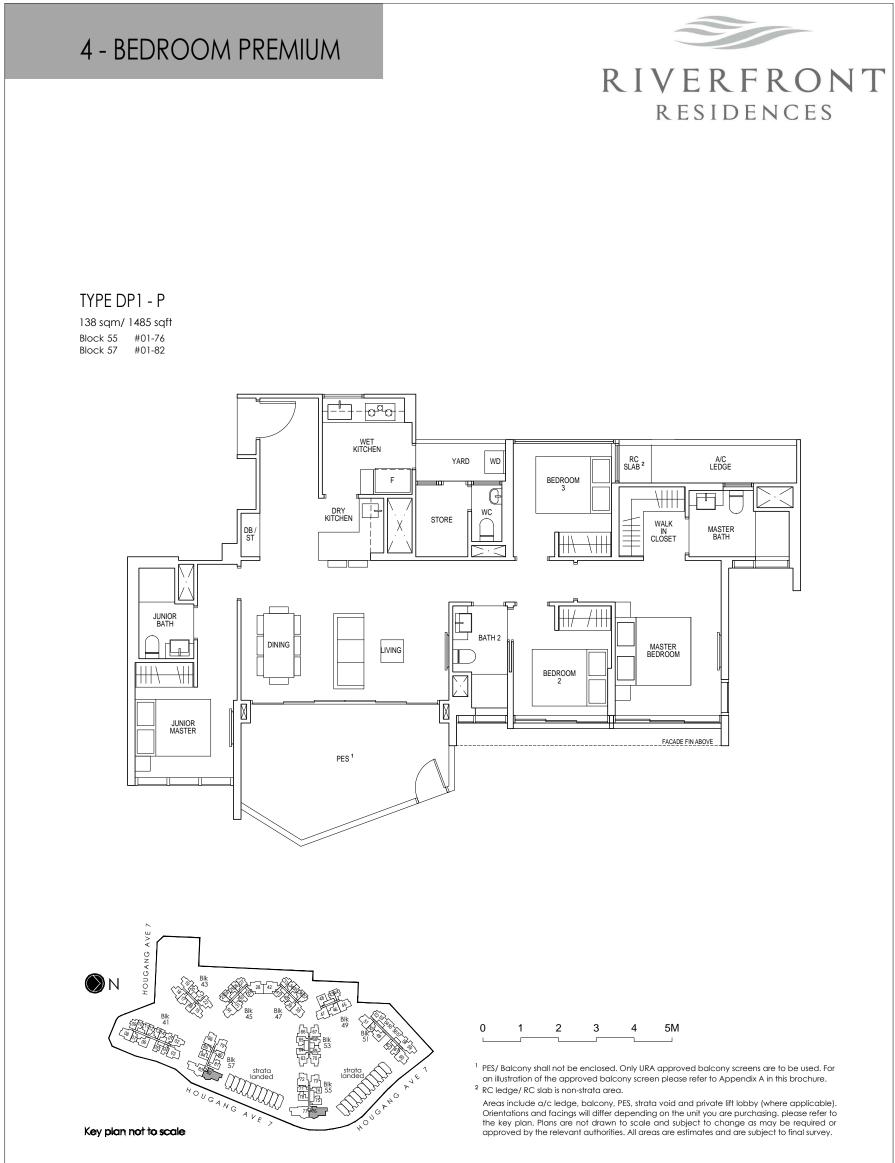
F

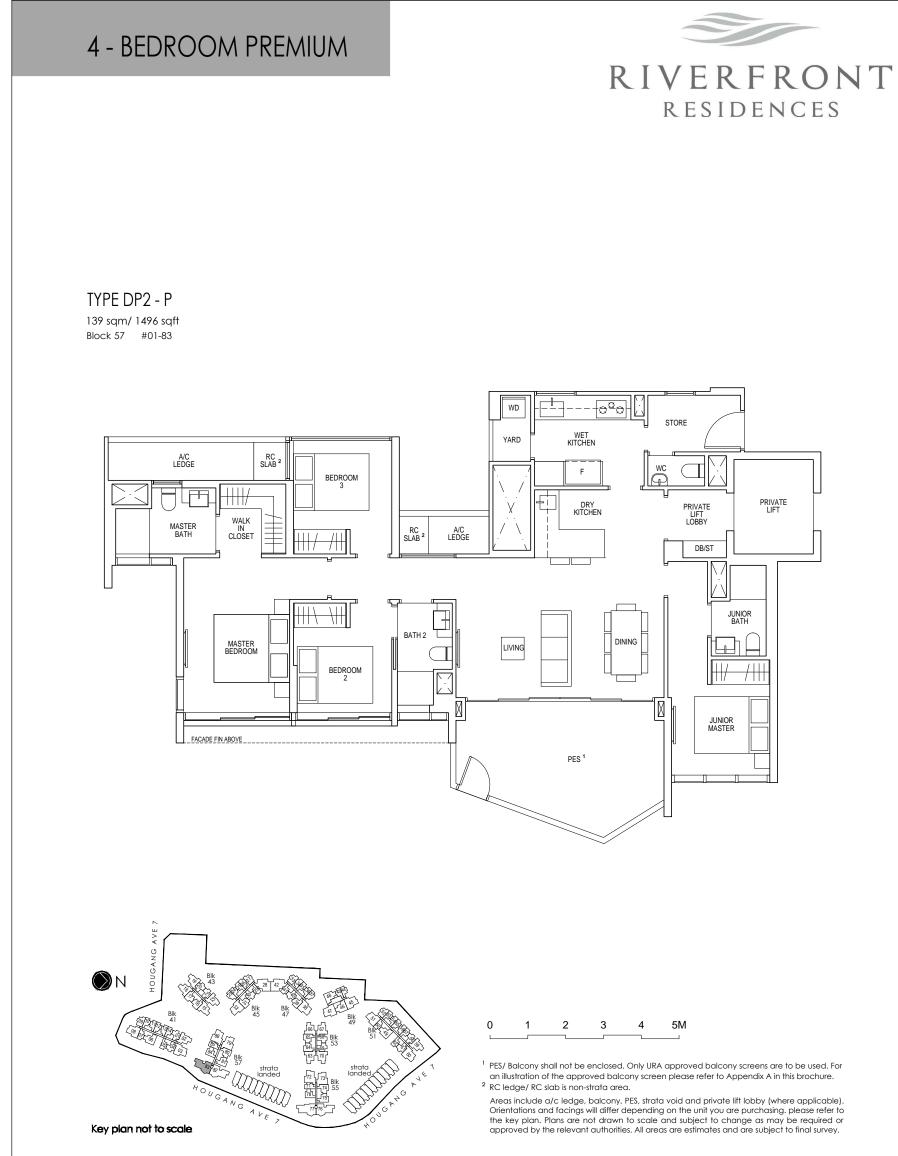
DB/ST

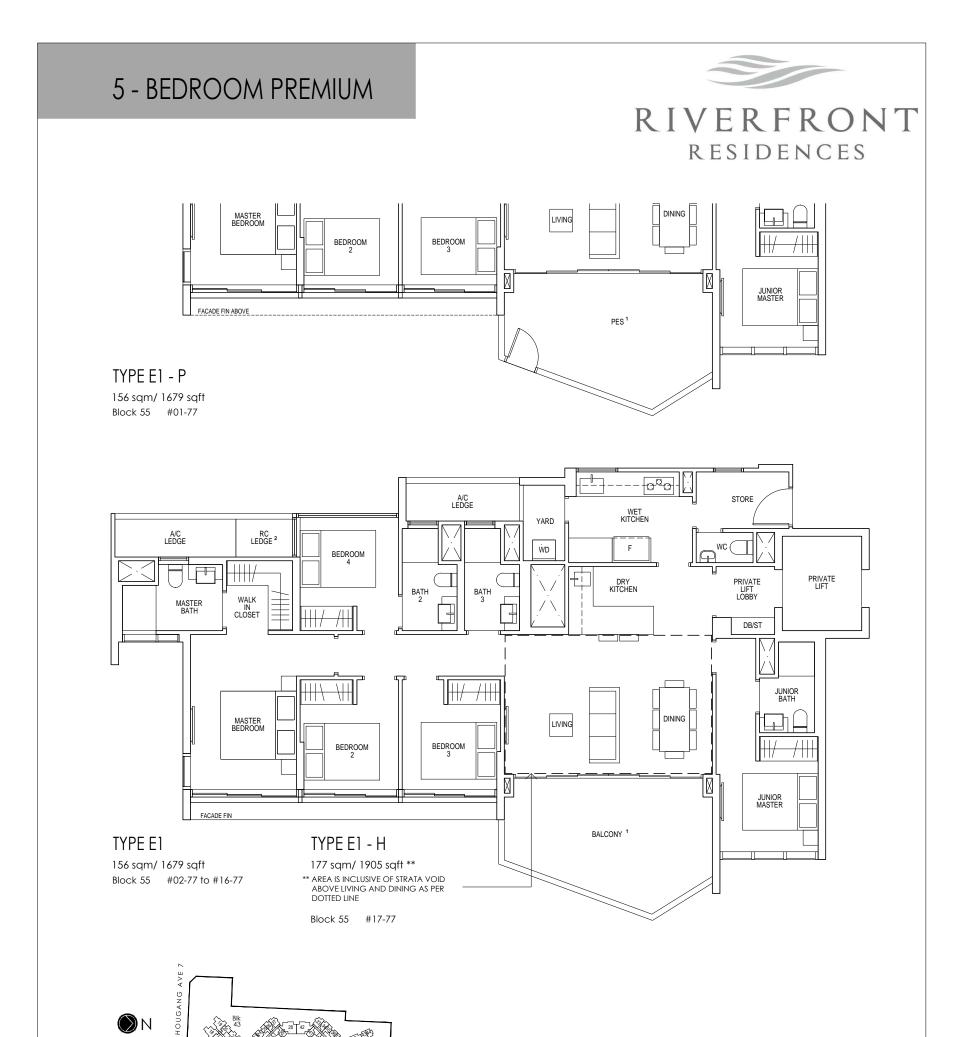
<sup>1</sup> PES/ Balcony shall not be enclosed. Only URA approved balcony screens are to be used. For an illustration of the approved balcony screen please refer to Appendix A in this brochure.
<sup>2</sup> RC ledge/ RC slab is non-strata area.















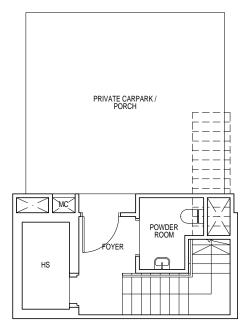
# STRATA TERRACE HOUSE

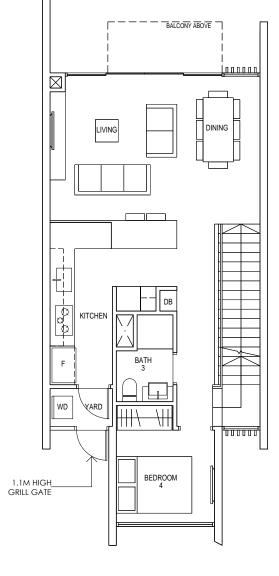


T1

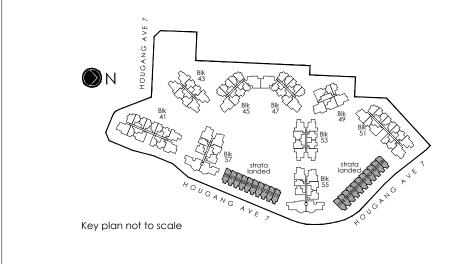
196 sqm/ 2110 sqft \*\* \*\* AREA IS INCLUSIVE OF STRATA VOID ABOVE BEDROOM AS PER DOTTED LINE

House No. 59, 61, 63, 65, 67, 69, 71, 73, 75, 77, 79, 81, 83, 85, 87, 89, 91, 93, 95, 97, 99





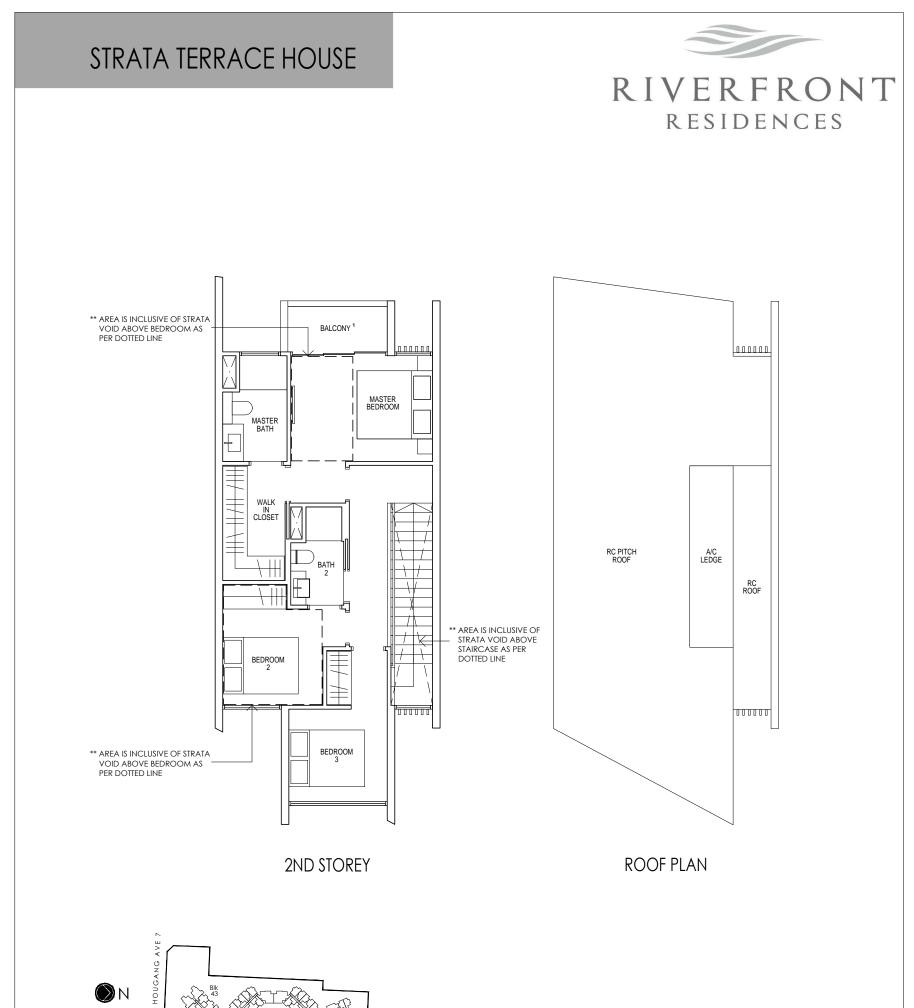
#### **BASEMENT FLOOR**

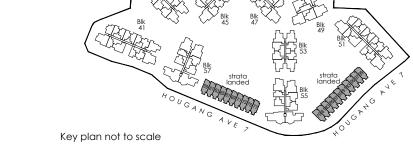


**1ST STOREY** 



<sup>1</sup> PES/ Balcony shall not be enclosed. Only URA approved balcony screens are to be used. For an illustration of the approved balcony screen please refer to Appendix A in this brochure.
<sup>2</sup> RC ledge/ RC slab is non-strata area.



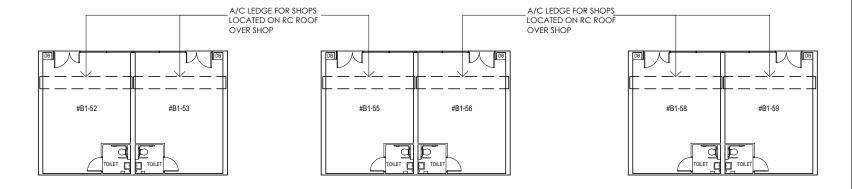




# SHOP (COMMERCIAL)

SHOP

56 sqm/ 603 sqft Unit No. #B1-52, #B1-53, #B1-55, #B1-56, #B1-58, #B1-59



S

RIVERFRONT

RESIDENCES

BASEMENT FLOOR



