UNO SUITE TYPE A

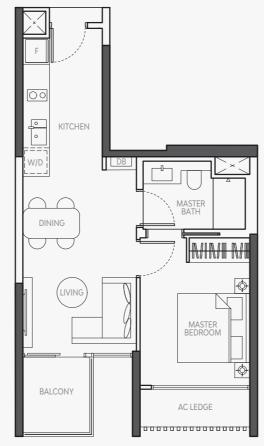
51 SQM / 549 SQFT

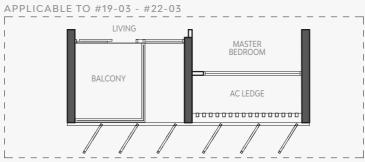
#07-03 - #17-03

#19-03 - #22-03

#07-06 - #17-06

#19-06 - #22-06





SECURITY SCREENING EXTENT WHERE REQUIRED BY RELEVANT AUTHORITIES



DUO SUITE TYPE B1

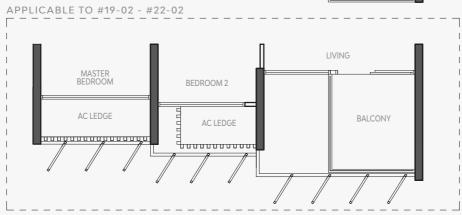
81 SQM / 872 SQFT

#07-02 - #17-02

#19-02 - #22-02

#07-07 - #17-07





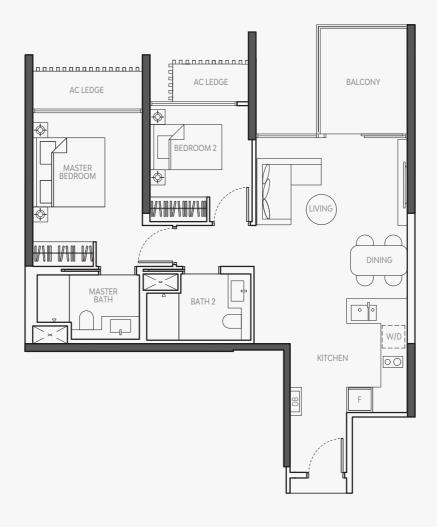
SECURITY SCREENING EXTENT WHERE REQUIRED BY RELEVANT AUTHORITIES



W/D UNDER-COUNTER F INTEGRATED FRIDGE DB DISTRIBUTION BOX VOID SPACE

DUO SUITE TYPE B2

82 SQM / 883 SQFT #19-07 - #22-07



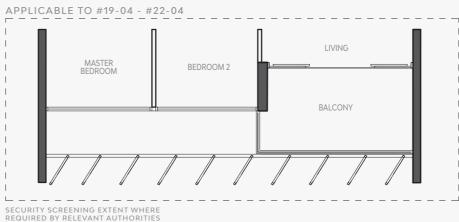


85 SQM / 915 SQFT

#07-04 - #17-04

#19-04 - #22-04

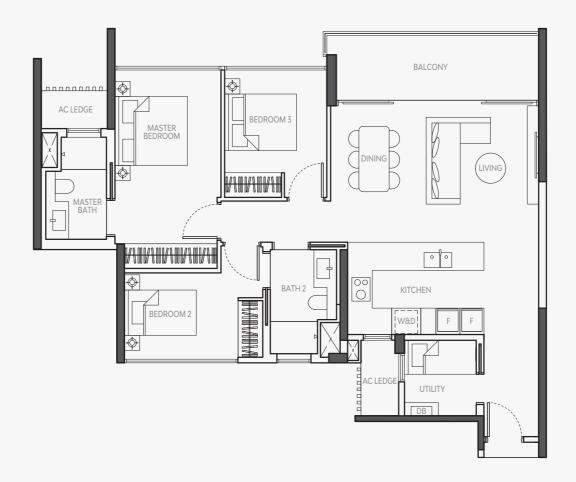






TRES SUITE TYPE C1

109 SQM / 1173 SQFT #07-05 - #17-05





110 SQM / 1184 SQFT #19-05 - #22-05

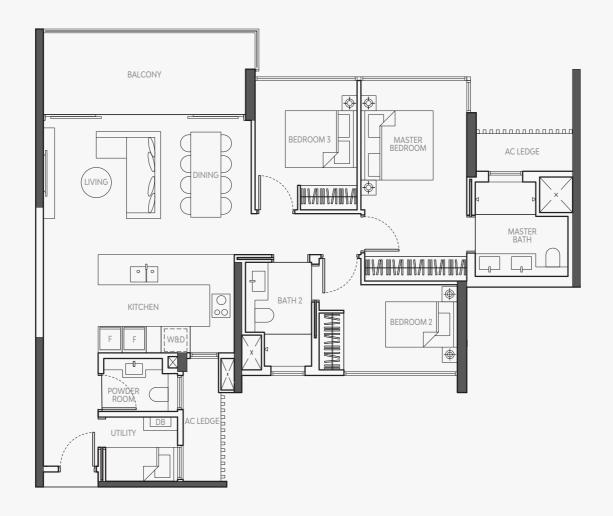




TRES DELUXE TYPE C3

119 SQM / 1281 SQFT

#07-01 - #17-01 #07-08 - #17-08





139 SQM / 1496 SQFT #19-01 - #22-01







QUAD SUITE TYPE D2

139 SQM / 1496 SQ FT #19-08 - #22-08





KAMPONG JAVA ROAD

W&D WASHER AND DRYER DW DISHWASHER F INTEGRATED FRIDGE DB DISTRIBUTION BOX

WCH WINE CHILLER STO STEAM OVEN VOID SPACE