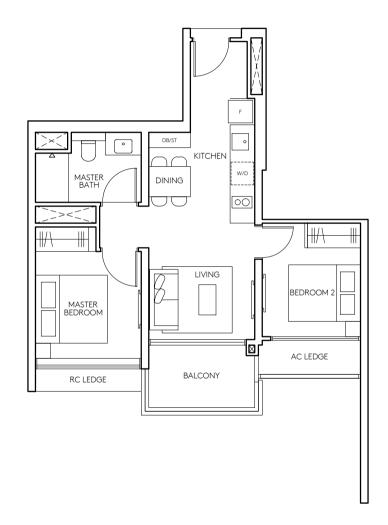
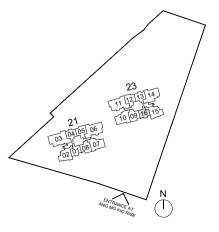
### 2-Bedroom





#02-16 Not to scale

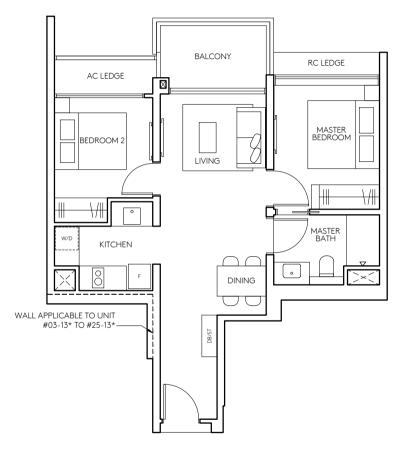
Initial By	Certified By							
	UVD	UVD	UVD	P&T	TWA	RH	IDX	UTC
	(Product)	(Project)	(Marketing)				.5/1	0.0



#03-13\* to #25-13\*



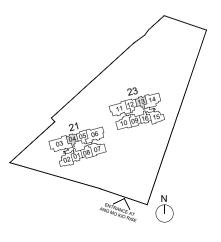
#03-04 Not to scale



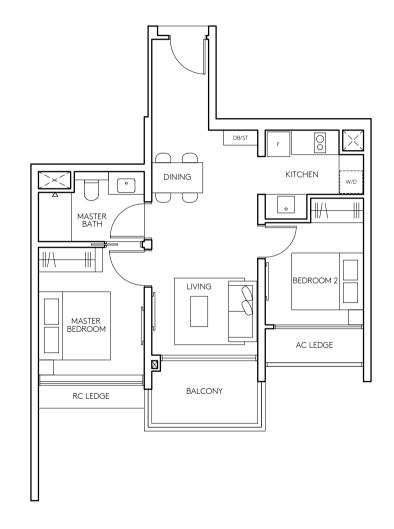


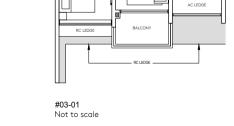
Initial By	Certified By UVD	Certified By UVD	Certified By UVD	Certified By P&T	Certified By TWA	Certified By RH	Certified By IDX	Certified By UTC
	(Product)	(Project)	(Marketing)					





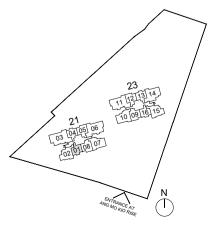
### 2-Bedroom







Initial By	Certified By UVD	Certified By UVD	Certified By UVD	Certified By P&T	Certified By TWA	Certified By RH	Certified By IDX	Certified By UTC
	(Product)	(Project)	(Marketing)					



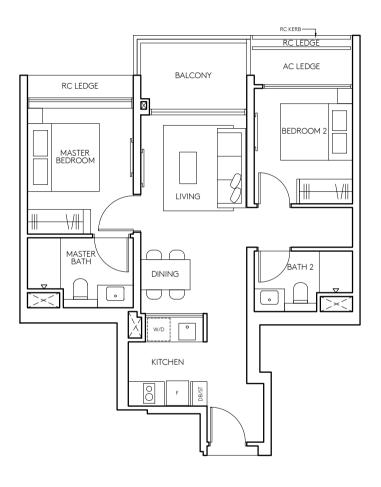
#### TYPE BP1

69 sqm (743 sqft) #03-05 to #24-05

\*Mirrored unit

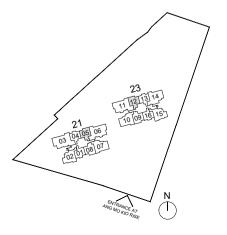
#02-12\* to #24-12\*

### 2-Bedroom Premium





Initial By	Certified By UVD	Certified By UVD	Certified By UVD	Certified By P&T	Certified By TWA	Certified By RH	Certified By IDX	Certified By UTC
	(Product)	(Project)	(Marketing)					

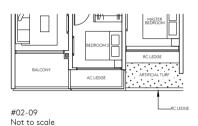


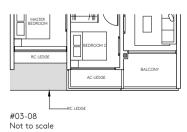
#### TYPE BP2

69 sqm (743 sqft) #03-08 to #25-08

\*Mirrored unit

#02-09\* to #25-09\*





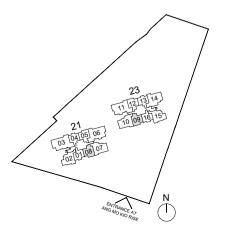
# KITCHEN MASTER BATH DINING LIVING MASTER BEDROOM BEDROOM 2 RC LEDGE BALCONY AC LEDGE -WALL APPLICABLE TO UNIT #02-09\* TO #25-09\*

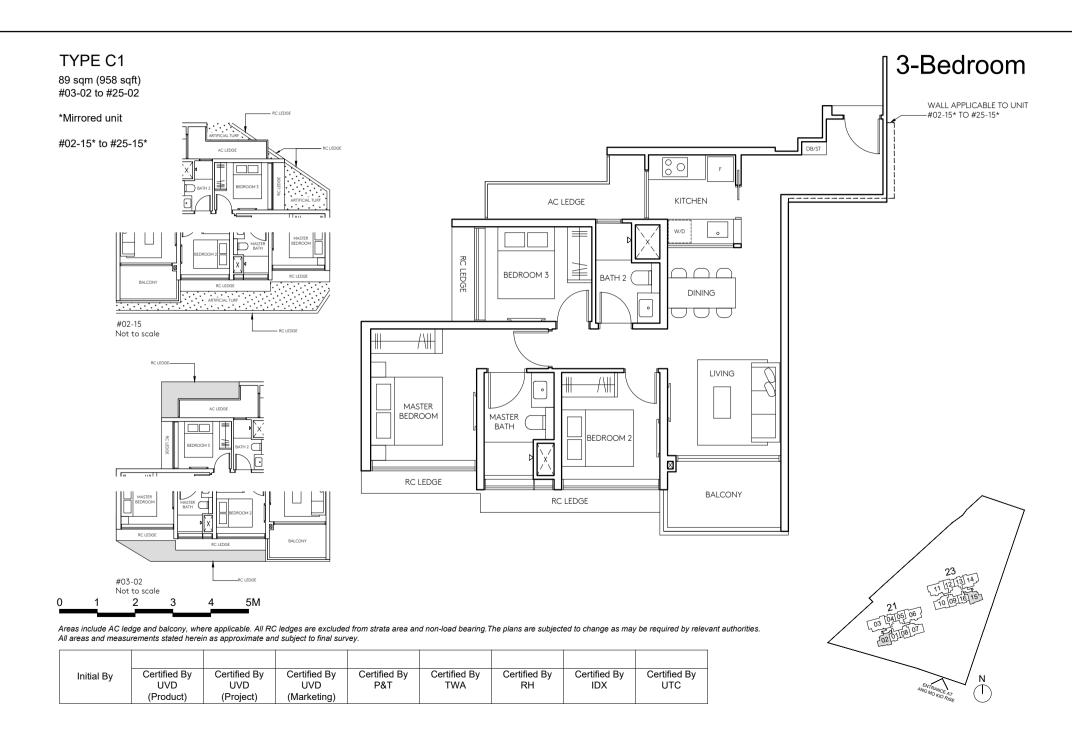


Areas include AC ledge and balcony, where applicable. All RC ledges are excluded from strata area and non-load bearing. The plans are subjected to change as may be required by relevant authorities. All areas and measurements stated herein as approximate and subject to final survey.

Initial By	Certified By UVD	Certified By UVD	Certified By UVD	Certified By P&T	Certified By TWA	Certified By RH	Certified By IDX	Certified By UTC
	(Product)	(Project)	(Marketing)					

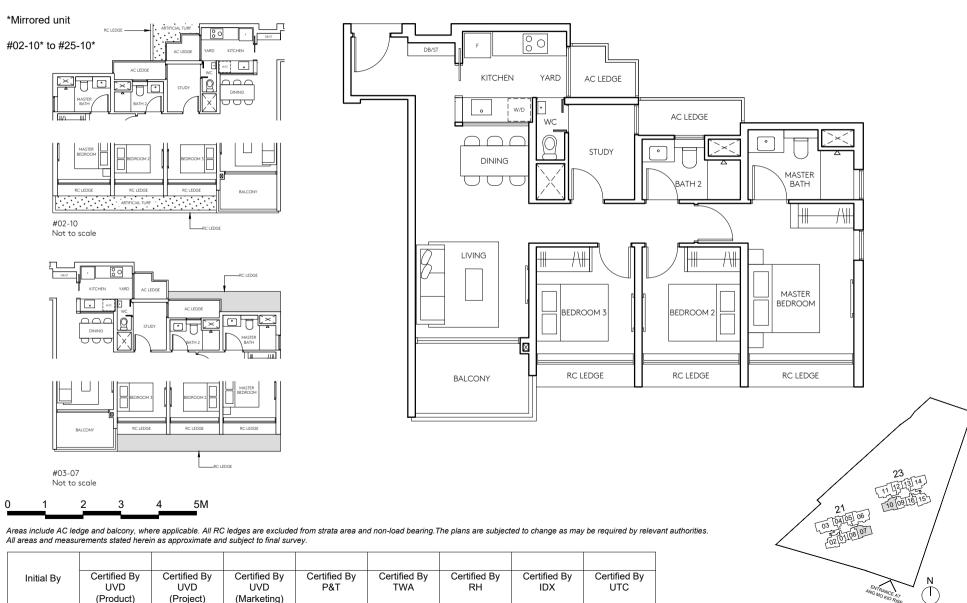
### 2-Bedroom Premium





#### TYPE CS1

97 sqm (1044 sqft) #03-07 to #25-07



3-Bedroom + Study

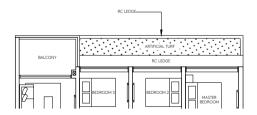
#### **TYPE CPS1**

106 sqm (1141 sqft) #02-14 to #24-14

### TYPE CPS1(a)

127 sqm (1367 sqft) Inclusive of strata void area of 21 sqm/ 226 sqft above living and dining

#25-14

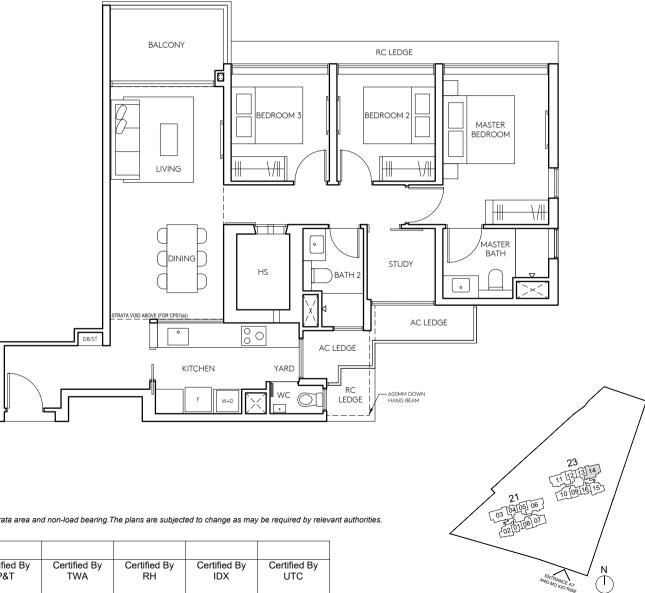


#02-14 Not to scale

Areas include AC ledge and balcony, where applicable. All RC ledges are excluded from strata area and non-load bearing. The plans are subjected to change as may be required by relevant authorities. All areas and measurements stated herein as approximate and subject to final survey.

Initial By	Certified By							
	UVD	UVD	UVD	P&T	TWA	RH	IDX	UTC
	(Product)	(Project)	(Marketing)				.5/1	0.0

## 3-Bedroom Premium + Study



TYPE D1 4-Bedroom

120 sqm (1292 sqft) #03-06 to #24-06

\*Mirrored unit

#02-11\* to #24-11\*



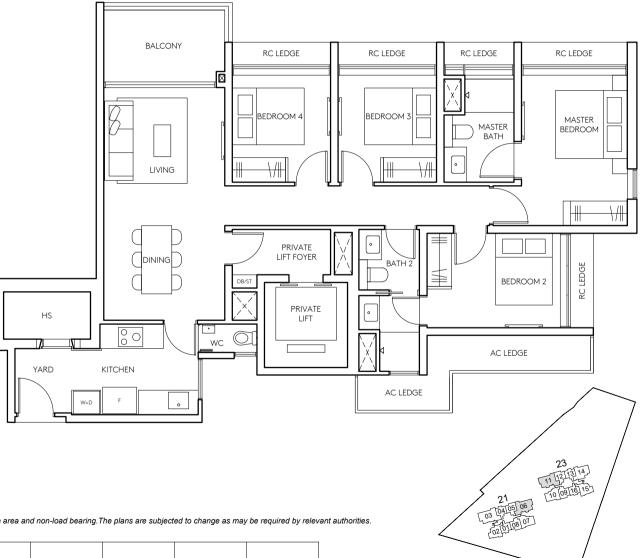
Not to scale



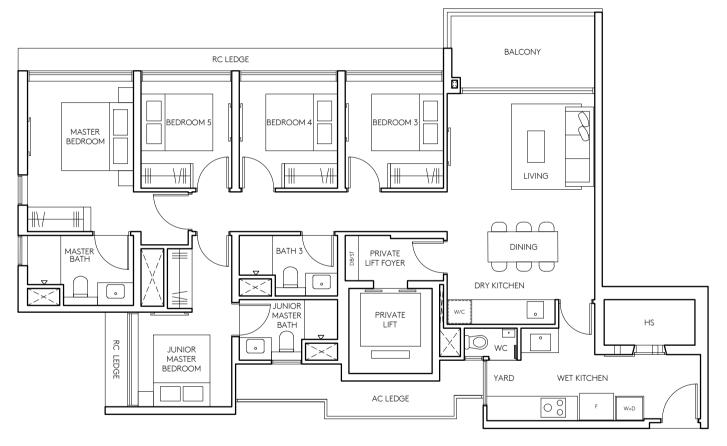
#03-06 Not to scale

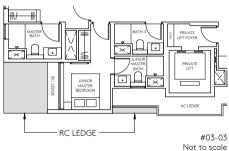
5M

Initial By	Certified By UVD	Certified By UVD	Certified By UVD	Certified By P&T	Certified By TWA	Certified By RH	Certified By IDX	Certified By UTC
	(Product)	(Project)	(Marketing)					



137 sqm (1475 sqft) #03-03 to #24-03







Initial By	Certified By UVD (Product)	Certified By UVD (Proiect)	Certified By UVD (Marketing)	Certified By P&T	Certified By TWA	Certified By RH	Certified By IDX	Certified By UTC

